

جا معة الإمام عبد الرحمن بن فيصل IMAM ABDULRAHMAN BIN FAISAL UNIVERSITY

مستشفى الملك فهد الجامعي King Fahad Hospital The University

### **Pectus Excavatum**

### What is pectus excavatum?

Pectus excavatum is a birth defect characterized by an unusual growth of the cartilage connecting the ribs to the breastbone, causing the breastbone to be pressed inward.

Generally noticeable at birth, this condition can worsen during the adolescent growth spurts.

 In severe instances, pectus excavatum might affect heart and lung functions and impact a child's selfesteem.



# What are the common physical symptoms of pectus excavatum?

when it exerts pressure on the heart and lungs, various symptoms may arise. It's important to seek medical advice if experiencing physical symptoms such as:

- chest pain.
- continuous tiredness.
- difficulty breathing.
- an unusually fast heartbeat.

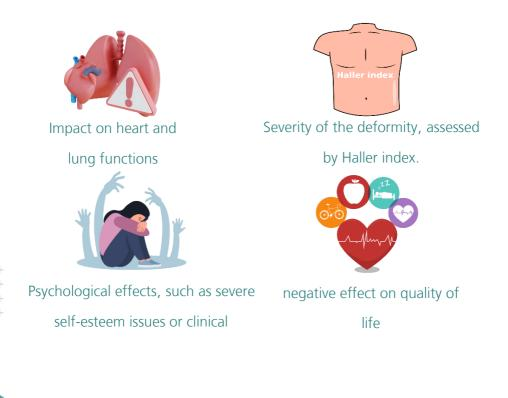
### In addition of psychological symptoms:

- depression.
- feelings of embarrassment.
- social anxiety.
- Disappointed or anger.

### Who is considered a surgical candidate?

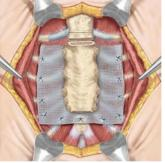
patient experiences physical or psychological symptoms due to their pectus condition.

The criteria for being a surgical candidate include:



### What are the surgical options?





Nuss

Ravitch rrect this typ

In the past, the procedure used to correct this type of deformity was "open" surgery, commonly referred to as the Ravitch procedure, which is the most common surgical option for repairing the sternum.

After that, the Nuss procedure became widespread, which is the installation of a stainless steel or titanium stent to reshape the rib cage.

## What are the risks associated with surgical

### repair of pectus excavatum?

Some risks associated with surgical intervention that





Fracture or loosening of the implant

Inadequate or incomplete remodeling of the deformity, or the deformity's return







Metal sensitivity or allergic reaction to the implant

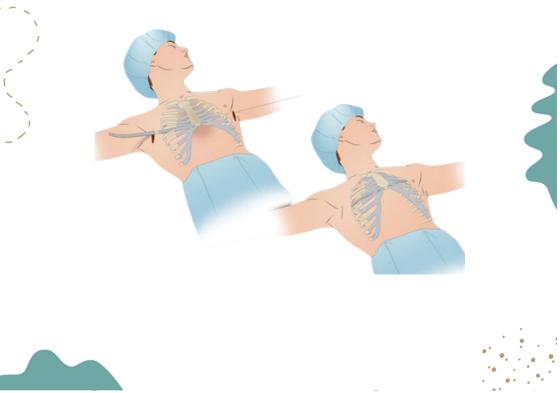
Some conditions that may not qualify for brace treatment include:

- Having an allergy to some metals.
- Insufficient quantity or quality of bone or tissue to allow reconstruction of the chest wall.
- The presence of a psychological condition that prevents compliance with postoperative care instructions.



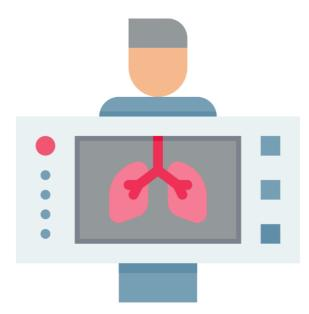
### What are the benefits of the Nuss procedure?

The Nuss Procedure, a less invasive method offers several advantages over older "open" surgical options.



## Does lung function improve?

Yes, They will have a noticeable improvement in lung function after Surgery and stent removal.







### **Does heart function improve?**

benefits include improved heart and lung function ability to participate in sports for a longer period



## What is the incidence of recurrence of pectus excavatum?

Many patients are concerned that the pectus excavatum will return after treatment. Published data evaluating the success rate of the Nuss procedure indicate that recurrence occurs in less than 2% of cases.

### What is the quality of life improvements?

Some aspects of outcomes related to quality of life include:

After surgery, many positive psychological and social

effects can occur on the patient, including:



General





Higher **Confidence** in Satisfaction **Changed Appearance Self-Confidence** 



Increased **Interest in Sports** 



Enhanced Sociability



Improved **Body Image** 

Approximately 82% of parents report their child as being

"satisfied" or "very satisfied" post-surgery.

## What after surgery?

### Length of stay in hospital

patients stay in the hospital for 3 to 5 days.to focus on managing post-operative pain,

<sup>+</sup>providing physical therapy

+ + giving recovery instructions.

1 to 4 Weeks After Surgery

Follow-up Appointments

physical activity restricted

+ + + + + + + + + + + +

### What after surgery?

4 to 6 weeks after surgery

Cleared to return to daily activities but with continued doctor's advice on activity restrictions.

- Recommended Activities:
- Frequent walking
- deep-breathing exercises
- avoiding bending, twisting, or log rolling, and maintaining a straight back.

### 6 to 12 weeks after surgery

Gradual return to more activities, including certain noncontact sports.

### 12 weeks after surgery

Patients are generally cleared to resume all normal activities.

### When is the chest bar removed ?

The Pectus Support Bar is typically removed 2 to 3 years after the initial surgery.

Procedure: Often done without an overnight hospital stay, using one or both of the original incisions.

Sources and references:

All pictures used from Canva.com

Review and audit:

The content of this booklet has been reviewed by Thoracic surgery unit in

Surgery Department at King Fahd University Hospital.

### **Surgery Department**

Health Awearness Unit

#### IAU-24-511



جا معة البمام عبد الرحمن بن فيصل IMAM ABDULRAHMAN BIN FAISAL UNIVERSITY

مستشفى الملك فهد الجامعي King Fahad Hospital The University